8026 Adventure Trailer Xtra-wide

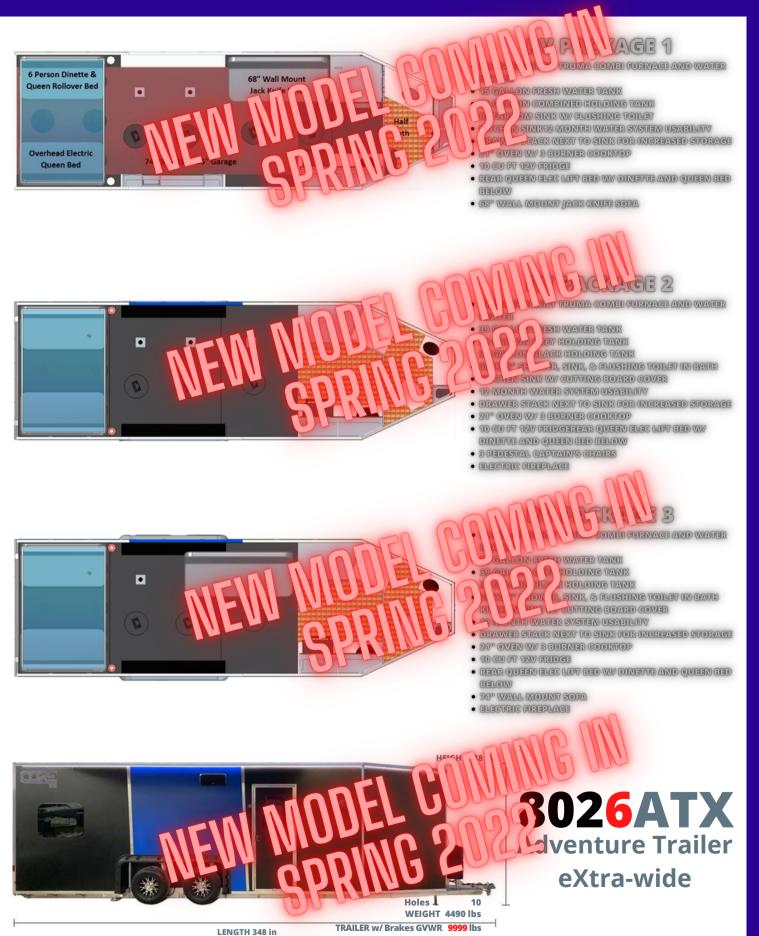
NEM SOREL COMME IN SPRING 2022

TALK TO DEALERS TO RESERVE YOUR SPOT IN LINE TO BUY ONE NEXT YEAR


Standard 8026ATX MSRP Starting At:

SPRING 2022


CORE ICE 8026 ATX RV



Features







The Most Waterproof
The Most Durable
The Best Insulation
No Slip or Rot Floor
INTELLI-CORE Panels



INTELLI-CORE STRUCTURAL COMPOSITE TECHNOLOGY

Numerous advantages over traditional construction methods result in a lighter, stronger, easier to use, and longer lasting product which increases capability and productivity.

Lightweight - The lightest trailers in their class. Easy to tow, even behind utility vehicles.

Durable - Structural composite construction results in a dent resistant, stronger, and more resilient design.

Non-Conductive - Panels are constructed out of fiberglass, foam, and/or honeycomb materials.

Store Indoors or Out - Panels are waterproof, UV resistant, and built to handle the elements.

Easy to Maintain/Clean - Pressure wash inside and out. Smooth surfaces are easy to clean.

No Organic Materials = NO Mold, NO Rot, NO Mildew!

Precision Engineering - All panels, cabinetry, and storage solutions manufactured using CNC equipment for higher quality and industry leading fit and finish.

Thermal Advantage - Paneled construction gives a higher insulated product that is easy to heat/cool at a lower cost. **Easy to Graphic** - Smooth, seamless paneled construction provides improved aesthetics and easy graphic application. Panels are available in many color options.

RF Transparent - Composite panels allow for radio wave transparency.

Longer Life - A CORE trailer utilizes manufacturing methods and materials that last longer reducing the frequency and need for replacement.

Easy to Repair - Damage is quickly and easily repaired at a lower cost.

8026ATX



LENGTH 348 in

TRAILER w/ Brakes GVWR 9999 lbs

STANDARD FEATURES

Interior Standard Features

- Composite Shell Construction

 INTELLI-CORE Structural Composite Floor, Walls, and Roof
- Fully Insulated R15 Roof, R11 Floor, and R11 Walls
- Non-Skid, Impact Resistant Flooring
- Lightweight, Waterproof PVC Cabinetr
- Non-Organic Construction: NO Mold, NO Rot, NO Mildsw

- Front High-Efficiency Forced Air Truma Combi Furnace
- Rear High-Efficiency Forced Air Truma Vario Heat Furnace
- High Efficiency, Low Profile A/C Unit (11K BTU, 11 amps Power Draw)

Electrical

- Bluetooth Capable Unit Control Through Phone App
- Perimeter LED Lightling w/ Dimmer Control; LED Task Lightling 110V Outlet, 12V Outlet, USB Charge ports
- 40 Amp Power Center, Battery Gauge, Battery Disconnect Switch AM/FM/CD/DVD Stereo w/Bluetooth & Marine Speakers
- 40" Sidewall TV on Locking Side Arm Mount
- Digital King Omni Pro Antenna
- LP/CO Alarm, Smoke Detector, Fire Extinguisher, First Aid Kit

- Oven and 3 Burner Cooktop w/ Flush Glass Top and 6
- Stainless Steel 1 Cu Ft Microwave

<u>Furniture</u>

- Queen Overhead Els
- Rear Rollover Sofa
- Premium CQ
 - o RV1-x2
 - o RV2-x3 o RV3 - Opti

Exterior Stan

- INTELLI-CORE structural Composite Floor, Walls,
- Aluminum Alloy Frame, 360 Deg Welds at Joints
- Aluminum Wheels
- Long Arm Torsion Suspension
- High-Speed Electric Jack Lift/ Lower System with Push sutton Controls
- Fully Insulated Ramp Door w/ 86" x 85.5" Rear Opening
- Color Matched INTELLI-CORE Structural Composite Doors

- 30 Amp Generator/Shore Power Plug
- LED Trailer Lighting
- Full Perimeter LED Lighting, Rear Work Lights, Front Work Light

Certifications

- **NATM Compliance**
- Compliance with NFPA and NEC Building Requirements

RV Features

Year-Round Usability

- Advanced Water System that is Usable 365 Days a Year
- · Quick, Easy Drain Down

Furnace and Water Heater in One

- Single Truma Combi Appliance for Both Functions Reduces Propane and Electrical Requirements Only One Small Hole in the Wall for the Intake and Exhaust
- Electric Fireplace in Side Entertainment Center

Kitchenette

Kitchen Sink

Refrigeration

Large 10 cu ft Refrigerator that Runs on 12V. Run It Down the Road; No Hole in the Wall!

Tank Capabilities

- 39 Gallon (15 Gallon RV1) Fresh Water Tank
- 39 Gallon (N/A RV1) Grey Water Tank
- 33 Gallon Black Water (Combined Grey/Black RV1)

- Full Flushing Toilet
- Shower (N/A RV1)
- Sink in Bathroom

Secondary Heat Sources

- Electric 110V Fireplace (Optional)
- Truma Combi w/ Incorporated 110V Heating System

OPTIONAL FEATURES

Electrical

- 8 \$xxxx Extra Interior Outlet
- 8 \$xxxx 12V Power Pod (1 12V Pug and 2 USB charge ports)
- 8 Sxxxx Armless Electric Side Awning w/ Auto Rain and Wind Control
- running lights)
- 8 \$xxxx Dual Battery Kit (includes a second battery box, vent, and dual battery disconnect switch w/ all wiring)
- 8 \$xxxx Interior RBG Kit w/ RGB Control Center
- 8 \$xxxx Exterior RGB Kit w/ RGB Control Center

Entertainment

- 8 \$xxxx Premium 75W Marine Speaker Upgrade
- 8 \$xxxx Fusion Exterior In-Wall Marine So
- 8 \$xxxx Exterior Coax Port w/Ad

Interior Finish

bunt, and 15" Post) Chair, Mount, and 12" Post)

- B \$xxxx De

Race Red Matte

compression Latches



Tundra Night

Charcoal Matte

STD 8026ATX: \$ T.B.D

*MSRP does not include local taxes, registration, or destination fees.

Carbon Black

	NOTES
•	
-	

Deep Sea Blue

Matte