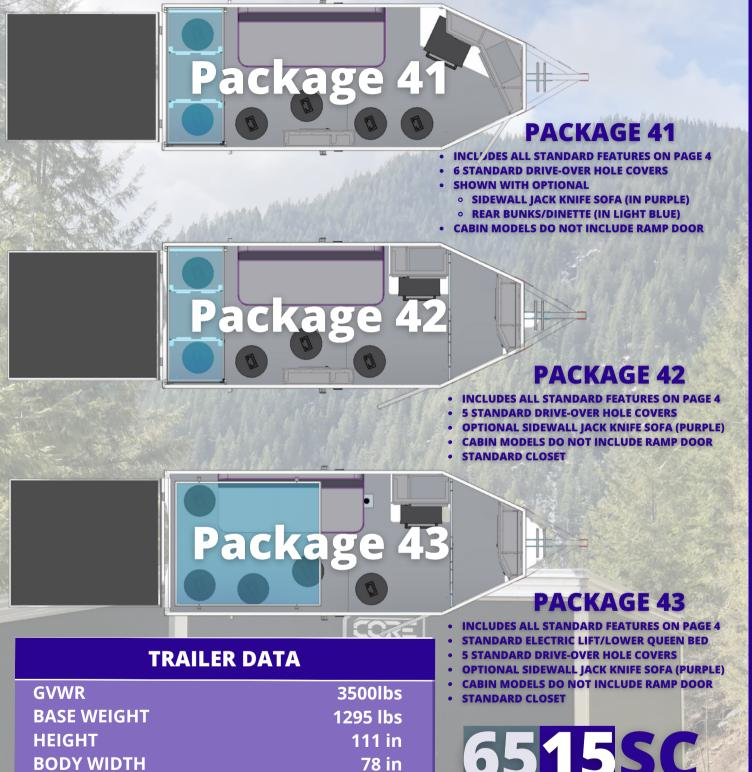
6515 HYBRID SKID CABINS & TRAILERS





www.CORE-ICE.com

CORE ICE 6515SC or 6515ST



GARAGE DATA

BODY LENGTH


Ramp Door Opening: 65.5" x 78.75" Cargo Area (Pkg 41): 72" x 129.75" Cargo Area (Pkg 42 & 43): 72" x 114"

6515SC Hybrid Skid Cabin

6515ST Hybrid Skid Cabin

140 in


Features







The Most Waterproof
The Most Durable
The Best Insulation
No Slip or Rot Floor
INTELLI-CORE Panels





INTELLI-CORE STRUCTURAL COMPOSITE TECHNOLOGY

Numerous advantages over traditional construction methods result in a lighter, stronger, easier to use, and longer lasting product which increases capability and productivity.

Lightweight - The lightest trailers in their class. Easy to tow, even behind utility vehicles.

Durable - Structural composite construction results in a dent resistant, stronger, and more resilient design.

Non-Conductive - Panels are constructed out of fiberglass, foam, and/or honeycomb materials.

Store Indoors or Out - Panels are waterproof, UV resistant, and built to handle the elements.

Easy to Maintain/Clean - Pressure wash inside and out. Smooth surfaces are easy to clean.

No Organic Materials = NO Mold, NO Rot, NO Mildew!

Precision Engineering - All panels, cabinetry, and storage solutions manufactured using CNC equipment for higher quality and industry leading fit and finish.

Thermal Advantage - Paneled construction gives a higher insulated product that is easy to heat/cool at a lower cost.

Easy to Graphic - Smooth, seamless paneled construction provides improved aesthetics and easy graphic application. Panels are available in many color options.

RF Transparent - Composite panels allow for radio wave transparency.

Longer Life - A CORE trailer utilizes manufacturing methods and materials that last longer reducing the frequency and need for replacement.

Easy to Repair - Damage is quickly and easily repaired at a lower cost.

PATENTES Holes 6 WEIGHT 1495 lbs CABIN GVWR 3000 lbs TRAILER W/ Brakes GVWR 3500 lbs

STANDARD FEATURES

Interior Standard Features

Composite Shell Construction

- INTELLI-CORE Structural Composite Floor, Walls, and Roof
- Fully Insulated R15 Roof, R9 Floor, and R9 Walls
- · Non-Skid, Impact Resistant Flooring
- · Lightweight, Waterproof PVC Cabinetry
- Non-Organic Construction: NO Mold, NO Rot, NO Mildew

Comfort

- High Efficiency Forced Air Truma VarioHeat Furnace
- Roof Vent w/ A/C Pre-Install Kit Including 30 Amp Shore Power Plug
- Sidewall Exhaust Fan in Closet

Electrical

- Bluetooth Capable Unit Control Through Phone App
- Perimeter LED Lighting w/ Dimmer Control; LED Task Lighting
- 110V Outlet, 12V Outlet, USB Charge ports
- 12V Power Pod (1 12V Plug and 2 USB Chargeports)
- 35 Amp Power Center, Battery Gauge, Battery Disconnect Switch
- AM/FM Stereo w/Bluetooth & Premium Marine Speakers
- TV Prep w/ Digital King Omni Pro Antenna
- Outlet in Side Entertainment Cabinet
- · LP/CO Alarm, Smoke Detector, Fire Extinguisher

Cooking

- 21" Oven and 3 Burner Cooktop w/ Flush Glass Top
- Stainless Steel 1 Cu Ft Microwave

Exterior Standard Features

Construction

- INTELLI-CORE Structural Composite Floor, Walls, and Roof
- · Aluminum Alloy Frame, 360 Deg Welds at Joints
- · Aluminum Wheels
- Long Arm Torsion Suspension
- High-Speed Front Electric Jack and 2 Manual Rear Screw Jacks w/ Hex Shaft for Easy Lift and Lower
- Fully Insulated Ramp Door on Trailer Models w/ 65.5" x 78.5"
 Rear Opening
- Color Matched INTELLI-CORE Structural Composite Doors

Electrical

- 30 Amp Generator/Shore Power Plug
- LED Trailer Lighting
- Full Perimeter LED Lighting, Rear Work Lights, Front Work Light
- Exterior 110V Outlet on Front Nose of Trailer
- Exterior Flasher Kit (silent flasher system incorporated into exterior running lights)

Certifications

- NATM Compliance
- RV Compliance

Package 41

 Driver Side 32", 12V TV on Locking Swing Arm Mount and Multi-Zone HDMI Stereo w/ Bluetooth/DVD/CD

Package 42

- Driver Side 32", 12V TV on Locking Swing Arm Mount and Multi-Zone HDMI Stereo w/ Bluetooth/DVD/CD
- Front Closet Layout

Package 43

- Pass Side 32", 12V TV on Locking Swing Arm Mount and Multi-Zone HDMI Stereo w/ Bluetooth/DVD/CD
- Rear Queen Electric Lift/Lower Bed
- Front Closet Layout

OPTIONAL FEATURES

HEIGHT 111 ir

Cooling

 High-Efficiency, Low-Profile A/C Unit (11,000 BTU) w/30 Amp Plug (Replacing Ceiling Vent)

Electrical

- Armless Electric Side Awning w/ Auto Rain and Wind Control
- Dual Battery Kit (includes a second battery box, vent, and dual battery disconnect switch w/ all wiring)
- Interior RBG Kit w/ RGB Control Center
- Exterior RGB Kit w/ RGB Control Center

Entertainment

· Exterior Coax Port w/ Additional Outlet in Upper Cabinet

Interior Finish

- Upper / Lower Rear Bunk/Dinette (Package 41 & 42)
- Lower Rear Bunk/Dinette (Package 43)
- Side Wall Mount Sofa 74"
- · Pedestal Seat Base (Springfield Plug-in Style, Base Only)
- Premium CORE Atwood Centric Boat Seat (Seat, Mount, and 15" Post)
- Premium CORE Mid-Back Captain's Chair (Chair, Mount, and 12" Post)
- Walnut Woodgrain Flooring Upgrade

Holes

Spear Hole: Removable w/ Compression Latches

Standard Exterior/*Interior Color Options



